

QBI

solution for mass distribution of reports or elements Qlikview powerpoint presentation generator from QlikView qlikView application generator google graph generator



mass distribution of reports pdf

distribution of elements Qlikview (XLS, CSV, IMAGE, ...)

scheduler Qlikview documents

filters, drill cycles of dynamic



powerpoint generator for several Qlikview applications

tool burst

appointment and distribution dynamics

glikview data reduction

send by Mail files

Actions

distribution of Pivot Table

glikview application generator

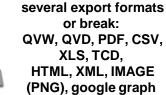






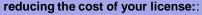
google graph generator











- •one Qlikview license to generate your reports
- cost divided by 3 compared to a PDF Report Qlikview
- •independent of QlikView Server and Publisher

flexible schedule:

·launch from your Task Scheduler

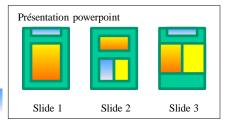
flexible use:

- excel settings
- positioning Smart Filters before generation
- traces of treatment

mobility: QBI is google graph generator







QBI is a generator of powerpoint presentations for several Qlikview documents with mail distribution and fragmentation

flexibility of distribution:

- appointment and dynamic location based on cycles
- •burst of your applications or PDFs of your reports (Burst), sent by mail

mobility:

- google graph generator
- •simple parameterization of the presentation







